



# Viking Portal Password Help Guide

FOR LONG BEACH CITY COLLEGE **STUDENTS** 





# Viking Portal Help Guide Objectives

#### What is Viking Portal?

Viking Portal is LBCC's Single Sign-on and Multi-Factor Authentication system designed to support you in resetting/changing your LBCC password and accessing online applications in one location.

#### In this guide you will learn:

- 1. How to reset your password (if you are a new student or have forgotten your password).
- 2. How to change your password to update it for security (this is recommended to do regularly).
- 3. How to login and navigate within Viking Portal.

#### What will you need?

You will need to know your Student Viking ID # and have access to your personal email account/phone number you have on file with Long Beach City College.

If you do not know your Student Viking ID #, or do not have access to your email account/phone number on file, you may reach out to Admissions & Records to obtain your ID and/or update your contact information: <u>https://www.lbcc.edu/admissions-aid</u>



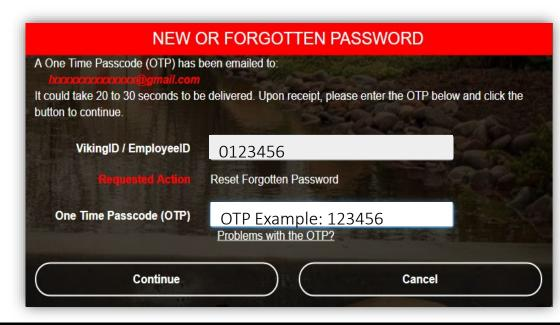
**Step 1:** Go to <u>https://portal.lbcc.edu/sso</u> to access Viking Portal.

**Step 2:** Type in your Student Viking ID # and then click on New/Forgot Password.

VIKING PORTAL		
VikingID / EmployeeID	R LONG BEACH	
Password	CITY COLLEGE	
Login C	hange Password New/Forgotten Password	
	1	



- > A One Time Passcode (OTP) will be sent to you in the method noted on the screen.
  - □ For this example, the OTP has been sent via email.
- > You do have the choice to send your OTP in different methods (via text & phone call).
- > To change where you access your OTP, click on Problems with the OTP? to locate your options.

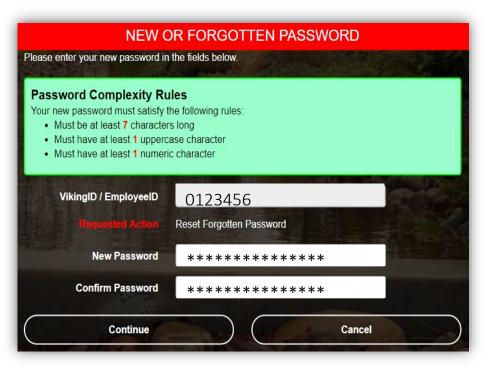


**Step 3:** Type your OTP in the space provided.

#### Step 4: click Continue.



Step 5: Create a password and then confirm it.
Step 6: Click Continue



**Tip:** Note the complexity rules. IITS suggests the use of passphrases for added security.

For example: Afternoon Tea @ 4pm



#### **CONGRATUATIONS!**

You have successfully reset your password. As a friendly reminder, **NEVER** share your password with **anyone**.




Now that you have reset your password, you are welcome to log in to see what is available to you. Go to the next slide for a preview.



Congratulations! You're in! Within Viking Portal, you have access to online platforms.

Check under the Thor & Loki tabs to see what is available to you. Note that this list will change and grow as more online platforms are added. Check back under both tabs!

Under Manage your Account Settings, you will find options to change your OTP delivery method, identify what phone/email are on file for you, & more.



Quick link to navigate back to Viking Portal: <u>https://portal.lbcc.edu/sso</u>



**Step 1:** Go to <u>https://portal.lbcc.edu/sso</u> to access Viking Portal.

**Step 2:** Type in your Student Viking ID # and then click on New/Forgot Password.

VIKING PORTAL		
VikingID / EmployeeID		
0123456	<b>LONG BEACH</b>	
Password	CITY COLLEGE	
Login Change Pa	assword New/Forgotten Password	
ſ		



Step 3: Type in your current password.

Step 4: Click Continue

CHANGE PASSWORD		
Please provide your current password then click the 'Continue' button		
VikingID / EmployeeID	0123456	
Password	*****	
Continue	Cancel	



- > A One Time Passcode (OTP) will be sent to you in the method noted on the screen.
  - □ For this example, the OTP has been sent via email.
- > You do have the choice to send your OTP in different methods (via text & phone call).
- To change where you access your OTP, click on Problems with the OTP? to locate your options.

**Step 3:** Type your OTP in the space provided.

Step 4: click Continue.

CHANGE PASSWORD		
A One Time Passcode (OTP) will be delivered as an email to: Accorrection Accorrection Accorrect		
It could take 10 to 15 seconds to be delivered. Upon receipt, please enter the OTP below to continue.		
VikingID / EmployeeID	0123456	
One Time Passcode (OTP)	OTP Example: 123456 Problems with the OTP?	
Continue	Cancel	



Step 4: Create a password.Step 5: Confirm password.Step 6: Click Continue

Tip: Note the complexity rules. IITS suggests the use of passphrases for added security.
 For example: Afternoon Tea @ 4pm

	CHANGE PASSWORD	
Please provide your new password,	, confirm it then click the 'Continue' button	
Password Complexity Rules Your new password must satisfy the following rules: • Must be at least 7 characters long • Must have at least 1 uppercase character • Must have at least 1 numeric character		
VikingID / EmployeeID	0123456	
New Password	****	
Confirm Password	*****	
Continue	Cancel	



#### **CONGRATUATIONS!**

You have successfully reset your password. As a friendly reminder, **NEVER** share your password with **ANYONE**.

**Password Successfully Set** 

Continue logging in


Quick link to return to Viking Portal: <u>https://portal.lbcc.edu/sso</u>



Congratulations! You're in! Within Viking Portal, you have access to online platforms.

Check under the Thor & Loki tabs to see what is available to you. Note that this list will change and grow as more online platforms are added. Check back under both tabs!

Under Manage your Account Settings, you will find options to change your OTP delivery method, identify what phone/email are on file for you, & more.



Quick link to navigate back to Viking Portal: <u>https://portal.lbcc.edu/sso</u>



Login & Navigate Viking Portal

**Step 1:** Go to <u>https://portal.lbcc.edu/sso</u> to access Viking Portal.

**Step 2:** Type in your Student Viking ID # and Password. Click Login.

VIKING PORTAL		
VikingID / EmployeeID		
0123456	LONG BEACH	
Password	CITY COLLEGE	
****		
Login Char	nge Password New/Forgotten Password	
<u>†</u>		




# Login & Navigate Viking Portal

**Congratulations! You're in!** Within Viking Portal, you have access to online platforms.

Check under the Thor & Loki tabs to see what is available to you. Note that this list will change and grow as more online platforms are added. Check back under both tabs!

Under Manage your Account Settings, you will find options to change your OTP delivery method, identify what phone/email are on file for you, & more.



Quick link to navigate back to Viking Portal: <u>https://portal.lbcc.edu/sso</u>