

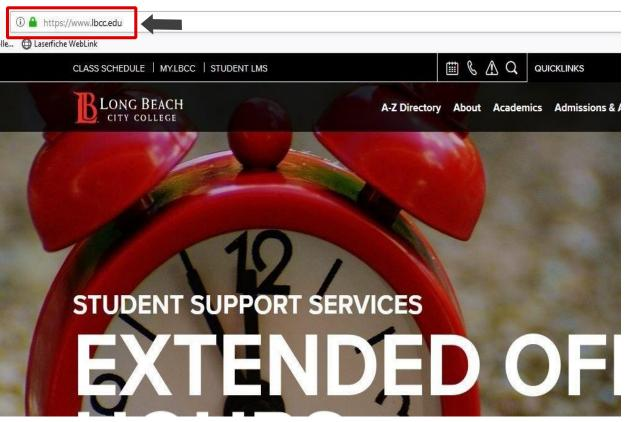
Online Learning & Educational Technology User Support & Information Security Application Development & Support Multimedia Equipment Services Web & Mobil Services Network Services

Updating Image and Biography in Phone Directory

FOR LONG BEACH CITY COLLEGE FACULTY & STAFF

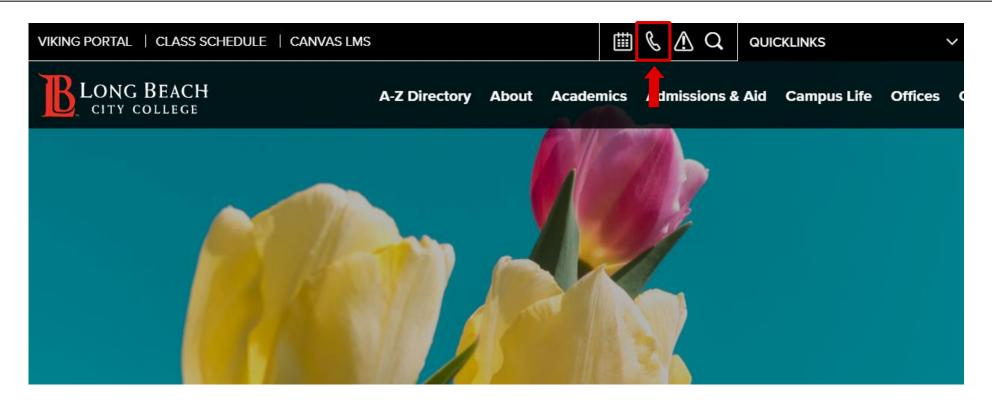






From a web browser (Google Chrome, Mozilla Firefox, Microsoft Edge, Safari, etc.), click on the address bar and type in <u>www.lbcc.edu</u>





Click on the phone icon.





To begin your search start typing a Name, Department, or Job Title/Position in the fields

Name, Department, or Job Title/Position



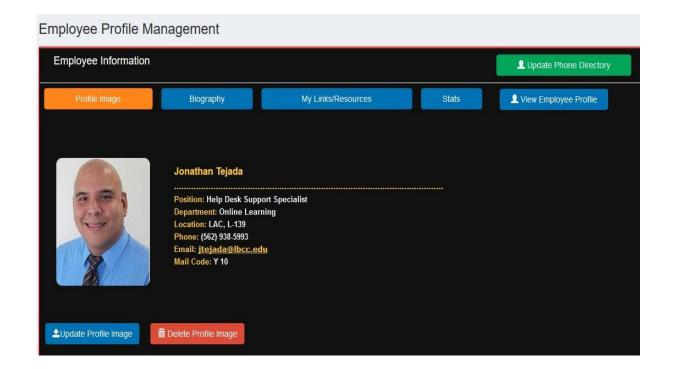
At the phone directory search page, click on the 'Click here' link at the bottom of the page.



| Employee | Profile Manageme | ent |
|-----------|------------------------|-----|
| Username: | 1234567 | |
| Password: | ••••• | |
| LOGIN | eturn to Previous Page | |
| | | |
| | | |

Login using your employee ID number as your Username and your LBCC Password as the Password .





Once logged in, you should now be able to update your profile image and biography.



If you would like help with the process, or have any other LBCC Technology questions, feel free to contact the IITS Faculty & Staff Help Desk!

• Phone: (562) 938-4357

• Email: helpdesk@lbcc.edu

• In-Person: Check out our schedule online at www.lbcc.edu/iits