

LONG BEACH CITY COLLEGE

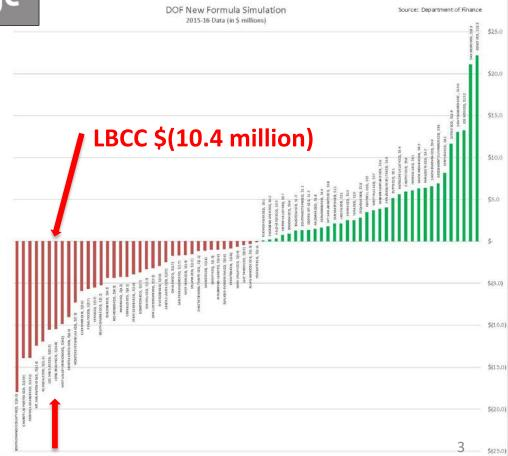
B Long Beach City College

New California Community College Funding Formula

- Proposed by Governor's Office & Chancellor's Office
- Governor's intent for it to be student centered
- LBCC loses \$10.4 million
- 38-49/72 Districts lose funding
- Workgroups across state asked to provide input (CEO, CBO, etc.)
- Districts become unequalized with highest funded at \$9147.79 and lowest funded at \$5157.55



California Community **Colleges impact** under the new funding formula



B Long Beach City College

Governor's Proposal

- 1 year hold harmless
- Implements new formula in 18-19
- Uses BOG/ Pell recipients only
- Uses awards and completions in aggregate
- Summer allocation fixed by district

CCLC Recommendations

- 2 years hold harmless
- Implements new formula titrated over 5 years
- Adds additional recipients such as CalWorks
- Disaggregates awards and completions by special populations
- Summer allocation predicated by final day of instruction ⁴



Elements of the Funding Formula

- 1. FTES & Base Allocation: represents 50% of funding
- 2. BOG & Pell Recipients: represents 25% of funding
- 3. Student Outcomes: represents 25% of funding
 - a) Annual Awards
 - b) 3-year Completion
 - c) ADTs Awarded

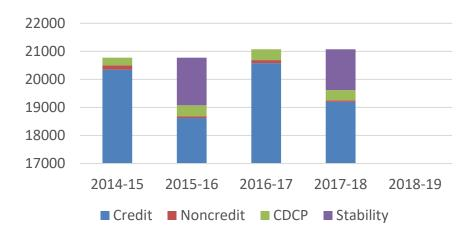


Scenario 1:

Assuming Governor's budget passes:

LBCC loses \$10.4 million

FTES Summer allocation



FTES



Scenario 1:

Assuming Governor's budget passes:

<u>2018 – 19</u>

- LBCC will receive the amount received in 2017-18 with ~\$10.4 million loss in 2019-2020
- Districts benefiting from the hold harmless provision will not be eligible for COLA



Assuming Governor's budget passes:

Completions and awards become critical to funding

- Annual Awards: LBCC ranks <u>71 out of 72</u> districts
- 3- year Completion: LBCC ranks <u>65 out of 72</u> districts
- ADTs: LBCC ranks <u>30 out of 72</u> districts



Scenario 1:

Assuming Governor's budget passes:

To break even: 50% increase in awards 7% increase in FTES

National models raise FTES 1-2% / year and graduation rates 1-2% / year

Scenario 2: Assuming CCLC's Recommendations pass:

• 2 years hold harmless

В

- Implements new formula titrated over 5 years
- Adds additional recipients such as CalWorks
- Disaggregates awards and completions by special populations
- Summer allocation predicated by final day of instruction

More time at current funding rate

Requires 10% increase in awards/year

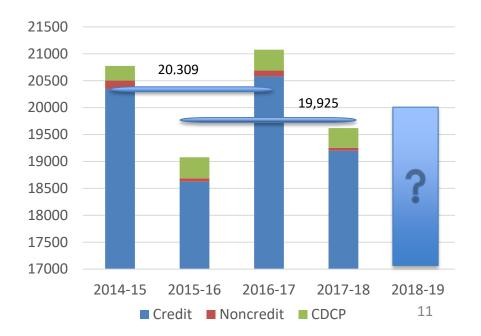
No mathematical models or simulations provided to inform how these would be integrated

Continues to be fixed summer allocation

B Long Beach City College Scenario 2:

Assuming CCLC's Recommendations pass:

FTES 3 year average



FTES



Here are LBCC's Recommendations

- COLA for Hold Harmless Districts
- Hold Harmless permanently
- Use average of 3 prior years to determine stability
- Retain ability to choose year for summer FTES
- Stability of formula elements
- Add money for CTE programs



Long Beach City College

Advocacy

Completed

Senator Patricia Bates Assemblymember Ian Calderon Assemblymember Brian Dahle Assemblymember Laura Friedman Mayor Robert Garcia Monica Henestroza Senator Hannah-Beth Jackson Anita Lee Mark Martin Assemblymember Kevin McCarty Assemblymember Jose Medina Assemblymember Kevin Mullin Senator Janet Nguyen Chancellor Eloy Oakley

Assemblymember Patrick O'Donnell Assemblymember Anthony Rendon Councilmember Jeff Wood Councilmember Dee Andrews

Planned

Senator Benjamin Allen Assemblymember Randy Voepel Assemblymember Phil Ting Kimberly Rodriguez Senator Anthony Portantino Assemblymember Al Muratsuchi Senator John Moorlach Senator Holly Mitchell Assemblymember Monique Limon Senator Richard Lara Senator Kevin De León Assemblymember Rocky Chavez Cheryl Black Senator Toni Atkins



Thank you!

